


MAKING BATHROOMS BEAUTIFUL Technical Drawing & FAQ Data Sheets



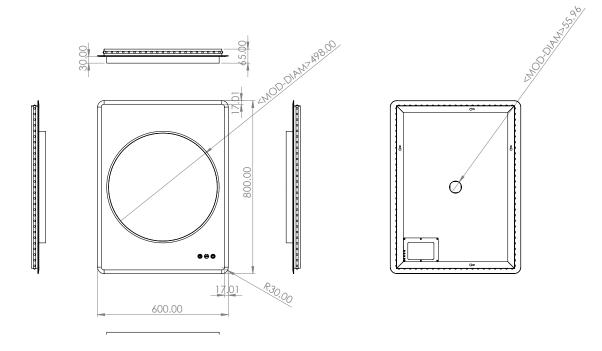
Frontier 60 Frontier 70

R211004 Ver No. 1.1Jan 2020

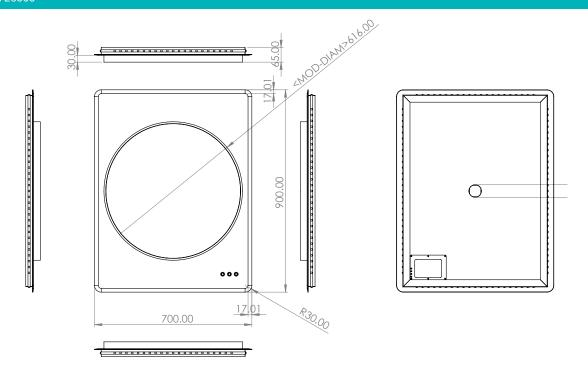
HiB recommend you receive the product before commencing with installation as all sizes and measurements are approximate. HiB try and ensure all measurements are as accurate as possible.

In the interest of continuous product development, HiB reserves the right to alter specification as necessary. E & OE.

Frontier 60



Frontier 70 Art no. 78726000



Electrical Safety Information

HiB recommends that all electrical bathroom products should only be fitted by a suitably qualified, Part P registered electrician in accordance with current IEE regulations.

Ensure mains power supply is switched off before starting installation.

Before drilling, ensure there are no hidden cables or pipes in the wall.

			Version No. 04.10.21
	Product	Frontier 60 & Frontier 70	
	Art. No.	Frontier 60: 78725000 / Frontier 70: 78726000	
	Product Description	LED illuminated mirror.	

Question	Answer	
Nett weight (kg)	Frontier 60: 7kg / Frontier 70: 8.5kg	
Light Source	LED	
Light Source Average Lifespan	Average: 50,000 hr	
Total Rated Wattage (W)	Frontier 60: 68w / Frontier 70: 92.2kg	
Lumens (Lm)	Frontier 60: 4212lm / Frontier 70: 5148lm	
Kelvins (k)	Frontier 60 & 70: 2700 - 6400k	
Is the mirror dimmable?	Yes	
Energy Rating	E	
What orientation can the mirror be hung in?	All Frontier mirrors can be hung portrait OR landscape	
Is the heated pad only on when the mirror is illuminated?	Yes	
Does the mirror require an earth connection?	No	
Can I bypass the sensor so the mirror comes on with the main room light?	No	
ls it cool white or warm white illumination?	Both, the mirror is colour temperature changing	
How long is the warranty?	5 years from date of purchase on silvering coating on mirror 2 years from date of purchase on electrical components in the mirror	

Electrical Safety Information

HiB recommends that all electrical bathroom products should only be fitted by a suitably qualified, Part P registered electrician in accordance with current IEE regulations.

Ensure mains power supply is switched off before starting installation.

Before drilling, ensure there are no hidden cables or pipes in the wall.

HiB recommend you receive the product before commencing with installation as all sizes and measurements are approximate. HiB try and ensure all measurements are as accurate as possible.

In the interest of continuous product development, HiB reserves the right to alter specification as necessary. E & OE.