




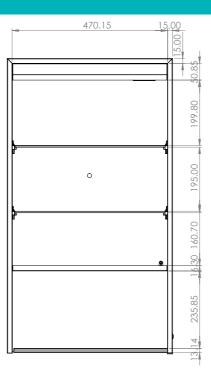


HiB recommend you receive the product before commencing with installation as all sizes and measurements are approximate. HiB try and ensure all measurements are as accurate as possible.

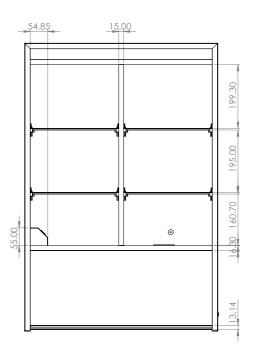
In the interest of continuous product development, HiB reserves the right to alter specification as necessary. E & OE.

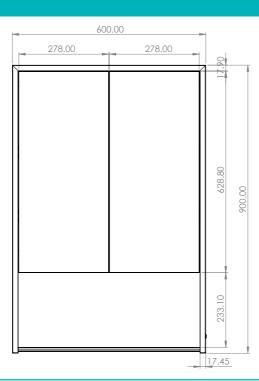
Verve 50 Art no. 52700





Verve 60 Art no. 52800





Electrical Safety Information

HiB recommends that all electrical bathroom products should only be fitted by a suitably qualified, Part P registered electrician in accordance with current IEE regulations.

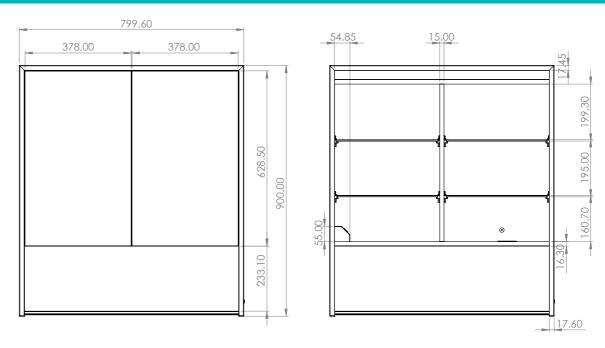
Ensure mains power supply is switched off before starting installation.

Before drilling, ensure there are no hidden cables or pipes in the wall.

HiB recommend you receive the product before commencing with installation as all sizes and measurements are approximate. HiB try and ensure all measurements are as accurate as possible.

In the interest of continuous product development, HiB reserves the right to alter specification as necessary. E & OE.

Verve 80 Art no. 52900



Electrical Safety Information

2

HiB recommends that all electrical bathroom products should only be fitted by a suitably qualified, Part P registered electrician in accordance with current IEE regulations.

Ensure mains power supply is switched off before starting installation.

Before drilling, ensure there are no hidden cables or pipes in the wall.



			Version No. 10.12.19
	Product	Verve 50, Verve 60 & Verve 80	
	Art. No.	Verve 50: 52700 / Verve 60: 52800 / Verve 80: 52900	
	Product Description	Illuminated mirror cabinet.	

Question	Answer	
Nett weight (kg)	Verve 50: 18kg / Verve 60: 21kg / Verve 80: 25kg	
Light Source	LED	
Light Source Average Lifespan	Average: 26,280hr	
Total Rated Wattage (W)	Verve 50: 47.5w / Verve 60: 49.4w / Verve 80: 53.3w	
Lumens (Lm)	Verve 50: 2200lm / Verve 60: 2380lm / Verve 80: 2600lm	
Kelvins (k)	Verve 50, 60 & 80: 6000k	
Is the mirror dimmable?	No	
Energy Rating	A Class	
What orientation can the mirror be hung in?	All Verve mirrors are hung portrait	
Is the heated pad only on when the mirror is illuminated?	Yes	
Does the mirror require an earth connection?	No	
Can I bypass the sensor so the mirror comes on with the main room light?	No	
Is it cool white or warm white illumination?	Cool White	
How long is the warranty?	5 years from date of purchase on silvering coating on mirror 2 years from date of purchase on electrical components in the mirror	

Electrical Safety Information

HiB recommends that all electrical bathroom products should only be fitted by a suitably qualified, Part P registered electrician in accordance with current IEE regulations.

Ensure mains power supply is switched off before starting installation.

Before drilling, ensure there are no hidden cables or pipes in the wall.

HiB recommend you receive the product before commencing with installation as all sizes and measurements are approximate. HiB try and ensure all measurements are as accurate as possible.

In the interest of continuous product development, HiB reserves the right to alter specification as necessary. E & OE.