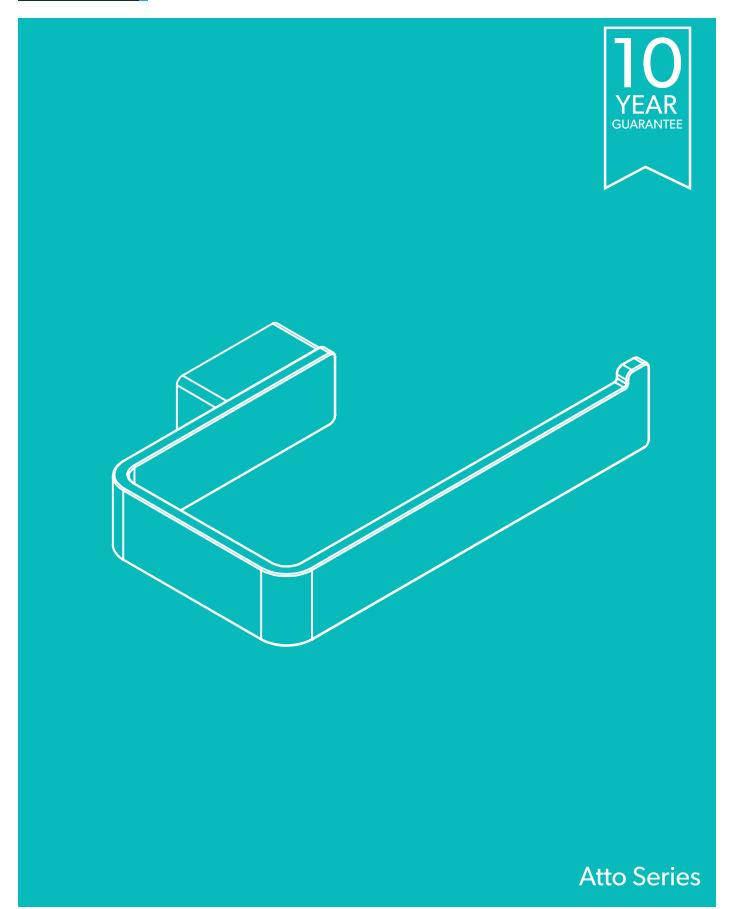


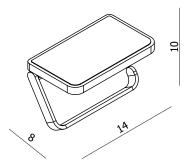
Technical Drawing & FAQ Data Sheets



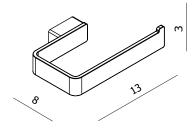
HiB recommend you receive the product before commencing with installation as all sizes and measurements are approximate. HiB try and ensure all measurements are as accurate as possible.

In the interest of continuous product development, HiB reserves the right to alter specification as necessary. E & OE.

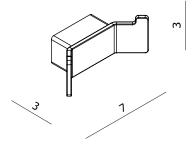
Atto Series



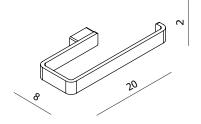
Article No.: ACTRHCH01
Article No.: ACTRHBK01



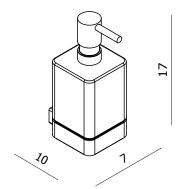
Article No.: ACATCH01 Article No.: ACATBK01



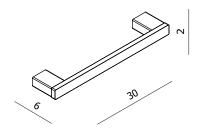
Article No.: ACATCH02
Article No.: ACATBK02



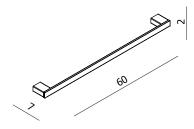
Article No.: ACATCH03
Article No.: ACATBK03



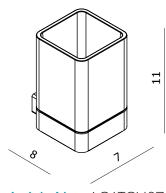
Article No.: ACATCH04 Article No.: ACATBK04



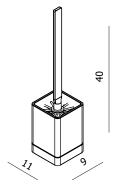
Article No.: ACATCH05 Article No.: ACATBK05



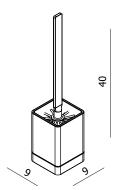
Article No.: ACATCH06
Article No.: ACATBK06



Article No.: ACATCH07 Article No.: ACATBK07



Article No.: ACTBWHCH01
Article No.: ACTBWHBK03



Article No.: ACTBFSCH01 Article No.: ACTBFSBK03

Atto Series

			Version No. 13.03.2020
	Product	Atto Accessory Series	
	Product Description	A stylish range of accessories offering compact space saving design.	

Question	Answer	
Accessory main material	Brass Composite	
How long is the warranty?	10 years from date of purchase	
Available finishes	Chrome or Black	

Installation caution

Before drilling, ensure there are no hidden cables or pipes in the wall.

HiB recommend you receive the product before commencing with installation as all sizes and measurements are approximate. HiB try and ensure all measurements are as accurate as possible.

In the interest of continuous product development, HiB reserves the right to alter specification as necessary. E & OE.