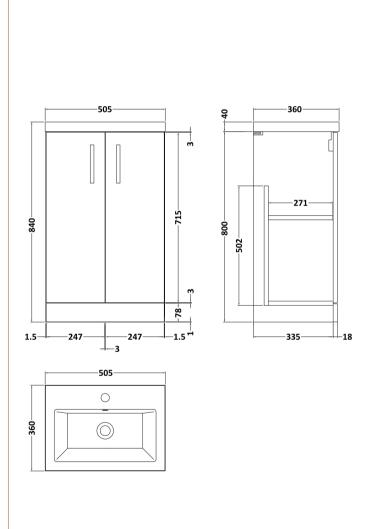
TECHNICAL DATA SHEET

ROXOR

Sales Code: PAL006E Description: 500 Fs 2-Door Vanity & Ceramic Basin



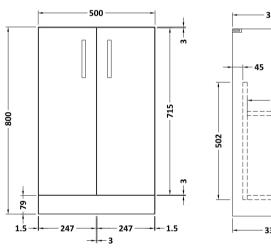


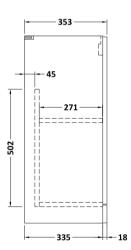
Packaging Details

Barcode: 5056211886044

Sales Code: NVF101 Description: 500 Fs 2-Door Unit (335 Deep)








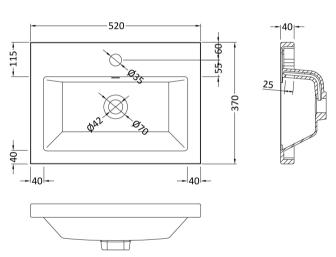
Product Dimensions	
Height (mm):	800
Width (mm):	500
Depth (mm):	353
Nett Weight (kg):	17.5
Packaging Dimensions	
Height (mm):	835
Width (mm):	520
Depth (mm):	375
Gross Weight (kg):	18
Packaging Data	
Box Colour:	Brown Cardboard Box - Printed
Box Oty:	0
Label Size:	0 x 0
Label Colour:	Not Applicable
Label Qty:	0
Outer Box Dimensions (If	Applicable)
Height (mm):	
Width (mm):	
Depth (mm):	
Gross Weight (kg):	
Barcode:	5056211876069
Product Details	
Country of Origin:	China
Fitting Instruction:	No
CE & UKCA:	N/A
FSC Certified Materials:	Yes
Colour:	Gloss White
Construction Method:	Cam & Wood Dowel
Construction Type:	Rigid
Cabinet Finish:	MFC Painted Gloss
Fascia Finish:	Mdf Painted Gloss
Cabinet Thickness (mm):	16
Fascia Thickness (mm):	18
Drawer Included:	No
Drawer Type:	Not Applicable
No of Shelves:	1
Hinge Type:	95 Degree Soft Close
Hinge Included:	Yes, Supplied
Adjustable Legs:	No, Not Required
Fixings Included:	Yes
Handle Style:	Contemporary
Waste Shroud:	No
Handle Included:	Yes

D-Shape

Handle Type:

Sales Code: CBM312 Description: Ceramic Rear Tap Basin 505X360





Product Dime	ensions		
Height (mm):	0		
Width (mm):	0		
Depth (mm):	0		
Nett Weight (kg)): 9		
Packaging Di			
Height (mm):	555		
Width (mm):	420		
Depth (mm):	200		
Gross Weight (kg	g): 9		
Packaging Da			
Box Colour:		ardboard Box - Printed	
Box Oty:	0		
Label Size:	0 x (
Label Colour:	White La	White Label	
Label Qty:	0	0	
Outer Box Di	mensions (If Applicable)		
Height (mm):	The state of the s		
Width (mm):			
Depth (mm):			
Gross Weight (kg	g):		
Barcode: 5056211875819		875819	
Product Detai	ils		
Country of Origi	n: China		
Fitting Instructio	on: No	No	
Certification: Cl	E & UKCA: No WRAS: 1	N/A WRAS No: N/A	
Product Material	: Vitreous	China	
Fixing Supplied:	No		
D (D* 1)			
Pans/Bidets:	Trap Style: Not Applicable	Includes Seat: Not Applicable	
Seats:	Seat Type: Not Applicable	Material: Not Applicable	
	Function: Not Applicable	Hinge Type: Not Applicable	
	Hinge Material: Not Applica	ble	
Cisterns:	Operating Type: Not Applica	able Fittings: Not Applicable	
Lever Type: Not Applicable			
	Devel Type. Hetrippheaste		
Basins:	Tap Hole: One Taphole	Chain Stay Hole: No	
	Template: Not Required	Waste Type Req: Slotted	
	Overflow Inc: Yes	Overflow Cover: Yes	
	Inner Bowl Depth (mm): 103		