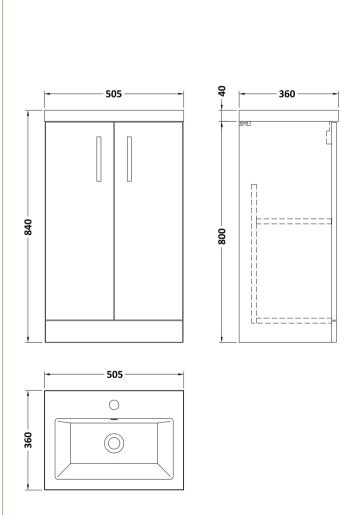
TECHNICAL DATA SHEET

ROXOR

Sales Code: PAL030E Description: 500 Fs 2-Door Vanity & Ceramic Basin



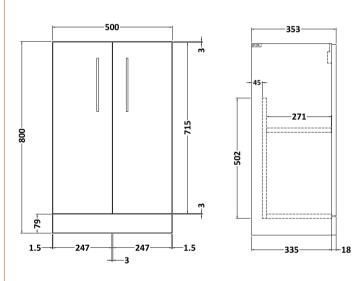


Packaging Details

Barcode: 5056678414064


Sales Code: NVF2201 Description: 500 Fs 2-Door Unit (335 Deep)

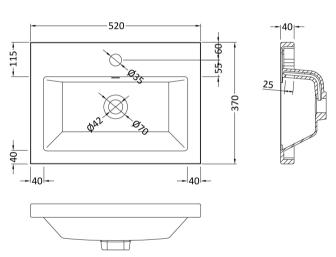




| Product Dimensions | | |
|----------------------------|-------------------------------|--|
| Height (mm): | 800 | |
| Width (mm): | 500 | |
| Depth (mm): | 353 | |
| Nett Weight (kg): | 17.5 | |
| Packaging Dimensions | | |
| Height (mm): | 835 | |
| Width (mm): | 520 | |
| Depth (mm): | 375 | |
| Gross Weight (kg): | 18 | |
| Packaging Data | | |
| Box Colour: | Brown Cardboard Box - Printed | |
| Box Qty: | 0 | |
| Label Size: | 0 x 0 | |
| Label Colour: | White Label | |
| Label Qty: | 0 | |
| Outer Box Dimensions (If A | Applicable) | |
| Height (mm): | -FF | |
| Width (mm): | | |
| Depth (mm): | | |
| Gross Weight (kg): | | |
| Barcode: | 5056678405925 | |
| Product Details | | |
| Country of Origin: | China | |
| Fitting Instruction: | Yes | |
| CE & UKCA: | N/A | |
| FSC Certified Materials: | Yes | |
| Colour: | Satin Grey | |
| Construction Method: | Cam & Wood Dowel | |
| Construction Type: | Rigid | |
| Cabinet Finish: | MFC Painted Matt | |
| Fascia Finish: | Mdf Painted Matt | |
| Cabinet Thickness (mm): | 16 | |
| Fascia Thickness (mm): | 18 | |
| Drawer Included: | No | |
| Drawer Type: | Not Applicable | |
| No of Shelves: | 1 | |
| Hinge Type: | 95 Degree Soft Close | |
| Hinge Included: | Yes, Supplied | |
| Adjustable Legs: | No, Not Required | |
| Fixings Included: | Yes | |
| Handle Style: | Contemporary | |
| Waste Shroud: | No | |
| waste silloud. | Yes, Supplied | |
| Handle Included: | Yes, Supplied | |

Sales Code: CBM312 Description: Ceramic Rear Tap Basin 505X360





| Product Dime | ensions | | |
|----------------------|--|-------------------------------|--|
| Height (mm): | 0 | | |
| Width (mm): | 0 | | |
| Depth (mm): | 0 | | |
| Nett Weight (kg) |): 9 | | |
| Packaging Di | | | |
| Height (mm): | 555 | | |
| Width (mm): | 420 | | |
| Depth (mm): | 200 | | |
| Gross Weight (kg | g): 9 | | |
| Packaging Da | | | |
| Box Colour: | | ardboard Box - Printed | |
| Box Oty: | 0 | | |
| Label Size: | 0 x (| <u> </u> | |
| Label Colour: | White La | White Label | |
| Label Qty: | 0 | 0 | |
| Outer Box Di | mensions (If Applicable) | | |
| Height (mm): | The state of the s | | |
| Width (mm): | | | |
| Depth (mm): | | | |
| Gross Weight (kg | g): | | |
| | | 875819 | |
| Product Detai | ils | | |
| Country of Origi | n: China | China | |
| Fitting Instructio | on: No | No | |
| Certification: Cl | E & UKCA: No WRAS: 1 | N/A WRAS No: N/A | |
| Product Material | : Vitreous | China | |
| Fixing Supplied: | No | | |
| D (D* 1) | | | |
| Pans/Bidets: | Trap Style: Not Applicable | Includes Seat: Not Applicable | |
| Seats: | Seat Type: Not Applicable | Material: Not Applicable | |
| | Function: Not Applicable Hinge Type: Not Applicable | | |
| | Hinge Material: Not Applicable | | |
| Cisterns: | Operating Type: Not Applica | able Fittings: Not Applicable | |
| Cisteriis: | Lever Type: Not Applicable | | |
| | Level Type. Hetrippheaste | | |
| Basins: | Tap Hole: One Taphole | Chain Stay Hole: No | |
| | Template: Not Required | Waste Type Req: Slotted | |
| | Overflow Inc: Yes | Overflow Cover: Yes | |
| | Inner Bowl Depth (mm): 103mm | | |