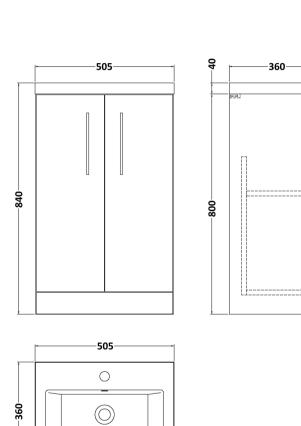
## TECHNICAL DATA SHEET

## ROXOR

Sales Code: PAL118E Description: 500 Fs 2-Door Vanity & Ceramic Basin



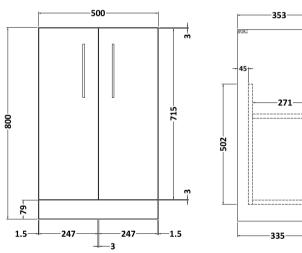


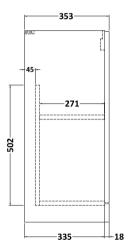


Barcode: 5056462679419

Sales Code: NVF801 **Description:** 500 Fs 2-Door Unit (335 Deep)








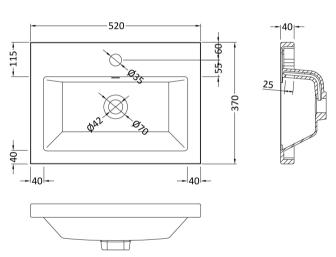
Handle Type:

| Product Dimensions         |                               |
|----------------------------|-------------------------------|
| Height (mm):               | 800                           |
| Width (mm):                | 500                           |
| Depth (mm):                | 353                           |
| Nett Weight (kg):          | 17.5                          |
| Packaging Dimensions       |                               |
| Height (mm):               | 835                           |
| Width (mm):                | 520                           |
| Depth (mm):                | 375                           |
| Gross Weight (kg):         | 18                            |
| Packaging Data             |                               |
| Box Colour:                | Brown Cardboard Box - Printed |
| Box Qty:                   | 0                             |
| Label Size:                | 0 x 0                         |
| Label Colour:              | White Label                   |
| Label Qty:                 | 0                             |
| Outer Box Dimensions (If A | Applicable)                   |
| Height (mm):               |                               |
| Width (mm):                |                               |
| Depth (mm):                |                               |
| Gross Weight (kg):         |                               |
| Barcode:                   | 5056462659923                 |
| Product Details            |                               |
| Country of Origin:         | China                         |
| Fitting Instruction:       | No                            |
| CE & UKCA:                 | N/A                           |
| FSC Certified Materials:   | Yes                           |
| Colour:                    | Satin Green                   |
| Construction Method:       | Cam & Wood Dowel              |
| Construction Type:         | Rigid                         |
| Cabinet Finish:            | MFC Painted Matt              |
| Fascia Finish:             | Mdf Painted Matt              |
| Cabinet Thickness (mm):    | 16                            |
| Fascia Thickness (mm):     | 18                            |
| Drawer Included:           | No                            |
| Drawer Type:               | Not Applicable                |
| No of Shelves:             | 1                             |
| Hinge Type:                | 95 Degree Soft Close          |
| Hinge Included:            | Yes, Supplied                 |
| Adjustable Legs:           | No, Not Required              |
| Fixings Included:          | Yes                           |
| Handle Style:              | Contemporary                  |
| Waste Shroud:              | No                            |
| Handle Included:           | Yes, Supplied                 |

D-Shape

Sales Code: CBM312 Description: Ceramic Rear Tap Basin 505X360





| Product Dime               | ensions  |                               |  |
|----------------------------|--|-------------------------------|--|
| Height (mm):               | 0  |                               |  |
| Width (mm):                | 0  |                               |  |
| Depth (mm):                | 0  |                               |  |
| Nett Weight (kg)           | ): 9   |                               |  |
| Packaging Di               |  |                               |  |
| Height (mm):               | 555  |                               |  |
| Width (mm):                | 420  |                               |  |
| Depth (mm):                | 200  |                               |  |
| Gross Weight (kg           | g): 9  |                               |  |
| Packaging Da               |  |                               |  |
| Box Colour:                |  | ardboard Box - Printed        |  |
| Box Oty:                   | 0  | arabbara box 1 milea          |  |
| Label Size:                | 0 x (  | 0                             |  |
| Label Colour:              | White La   | bel                           |  |
| Label Qty:                 | 0  | 0                             |  |
| Outer Box Di               | mensions (If Applicable)   |                               |  |
| Height (mm):               | The state of the s |                               |  |
| Width (mm):                |  |                               |  |
| Depth (mm):                |  |                               |  |
| Gross Weight (kg           | g):  |                               |  |
| Barcode: 5056211875819     |  | 875819                        |  |
| <b>Product Detai</b>       | ils  |                               |  |
| Country of Origi           | n: China   |                               |  |
| Fitting Instructio         | on: No   |                               |  |
| Certification: Cl          | E & UKCA: No WRAS: 1   | N/A WRAS No: N/A              |  |
| Product Material           | : Vitreous   | China                         |  |
| Fixing Supplied:           | No   |                               |  |
| D (D* 1 )                  |  |                               |  |
| Pans/Bidets:               | Trap Style: Not Applicable   | Includes Seat: Not Applicable |  |
| Seats:                     | Seat Type: Not Applicable  | Material: Not Applicable      |  |
|                            | Function: Not Applicable   | Hinge Type: Not Applicable    |  |
|                            | Hinge Material: Not Applica  | ble                           |  |
| Cisterns:                  | Operating Type: Not Applica  | able Fittings: Not Applicable |  |
| Lever Type: Not Applicable |  |                               |  |
|                            | Level Type. Hetrippheaste  |                               |  |
| Basins:                    | Tap Hole: One Taphole  | Chain Stay Hole: No           |  |
|                            | Template: Not Required   | Waste Type Req: Slotted       |  |
|                            | Overflow Inc: Yes  | Overflow Cover: Yes           |  |
|                            | Inner Bowl Depth (mm): 103   |                               |  |